






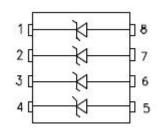
#### **SMDA03 THRU SMDA36 TVS ARRAY SERIES**



#### **Description**

The SMDAXX series of TVS array have been designed to provide unidirectional protection for sensitive electronics from damage due to voltage transients caused by electrostatic discharge (ESD), electrical fast transients (EFT), lightning and other voltage-induced transient events. The device can be used to protect combinations of four unidirectional lines.

# Schematic & Pin Configuration



#### **Features**

- Protects 3.3, 5, 12, 15, 24, 36 V Components
- Unidirectional
- **Provides Electrically Isolated Protection**
- 300 W @ 8/20 us
- **Protects 4 Lines**
- **SO-8 Packaging**
- "-A" is an AEC-Q101 qualified device
- This is a Pb Free Device
- All SMC parts are traceable to the wafer lot
- Additional testing can be offered upon request

#### **Mechanical Characteristics**

- **SO-8 Surface Mount Package**
- Approximate Weight: 0.1 grams
- PIN #1 Indicator: DOT on top of package
- Packaging: Tubes or Tape & Reel per EIA Standard 481

## **Application**

- **RS-232 Data Lines**
- **Microprocessor Based Equipment**
- Notebooks, Desktops, & Servers
- **LAN/WAN** Equipment
- **Serial and Parallel Port**
- **Peripherals**

## **Absolute Maximum Ratings:**

Parameter	Symbol	Value	Units
Peak Pulse Power, 8/20 µs Wave shape	Р	300	W
Operating Temperature	TJ	-55 to +125	°C
Storage Temperature	T <sub>stg</sub>	-55 to +150	°C
Lead Soldering Temperature	T∟	260 (10 Sec.)	°C

- China Germany Korea Singapore United States
  - http://www.smc-diodes.com
     sales@ smc-diodes.com







## Electrical Characteristics@25°C

Part Number	Stand-off Voltage Vwm (V) Max	Breakdown Voltage V <sub>BR</sub> @1mA (V) Min	Clamping Voltage Vc @ 1 A (V) Max	Leakage Current I <sub>R</sub> @ Vwm (uA) Max	Capacitance (f = 1MHz) C @ 0V (pF) Max
SMDA03	3.3	4	7	200	800
SMDA05	5.0	6	9.8	20	600
SMDA12	12.0	13.3	19	1	185
SMDA15	15.0	16.7	24	1	140
SMDA24	24.0	26.7	43	1	90
SMDA36	36.0	40.0	51	1	80

## **Ratings and Characteristics Curves**

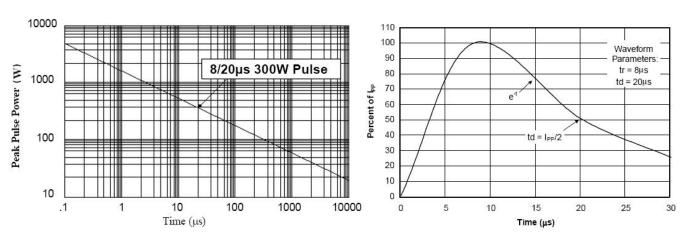


Figure 1. Peak Pulse Power Vs Pulse Time (µs)

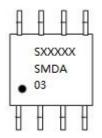
Figure 2. Pulse Wave Form

## **Ordering Information**

Device	Package	Shipping
SMDA03 THRU SMDA36	SO-8 (Pb-Free)	2500pcs / reel
SMDA03TR THRU SMDA36TR	SO-8 (Pb-Free)	2500pcs / reel

For information on tape and reel specifications, including part orientation and tape sizes, please refer to our tape and reel packaging specification.

## **Marking Diagram**



Where XXXXX is YYWWL

 SMDA03
 = Part Number

 S
 = S

 YY
 = Year

 WW
 = Week

 L
 = Lot Number

Cautions: Molding resin

Epoxy resin UL:94V-0

- China Germany Korea Singapore United States
  - http://www.smc-diodes.com sales@ smc-diodes.com •



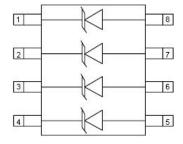




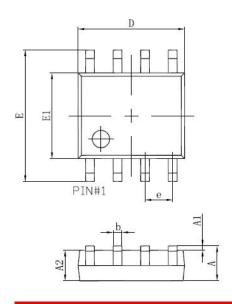
## **Circuit Diagram**

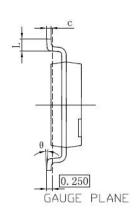
The SMDAxx series of devices are designed to protect up to four data lines. The devices are connected as follows:

✓ The SMDAxx are unidirectional devices and are designed for use on line where the normal operating voltage is above ground. Pins 1, 2, 3, and 4 are connected to the protected lines. Pins 5, 6, 7, and 8 are connected to ground. The ground connections should be made directly to the ground plane for best results. The path length is kept as short as possible to reduce the effects of parasitic inductance in the board traces.



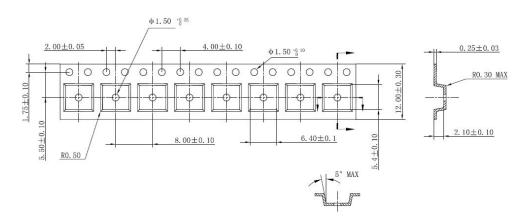
#### **Mechanical Dimensions SO-8**





SYMBOL	Millimeters		Inches	
	MIN.	MAX.	MIN.	MAX.
Α	1.350	1.800	0.053	0.071
A1	0.100	0.250	0.004	0.010
A2	1.350	1.750	0.053	0.069
b	0.306	0.510	0.012	0.020
С	0.150	0.300	0.006	0.012
D	4.720	5.120	0.186	0.202
е	1.140	1.400	0.045	0.055
Е	5.700	6.300	0.224	0.248
E1	3.750	4.150	0.148	0.163
L	0.300	1.270	0.012	0.050
θ	0°	8°	0°	8°

#### **Carrier Tape Specification SO-8**



- China Germany Korea Singapore United States
  - http://www.smc-diodes.com sales@ smc-diodes.com •







#### DISCLAIMER:

- 1- The information given herein, including the specifications and dimensions, is subject to change without prior notice to improve product characteristics. Before ordering, purchasers are advised to contact the SMC Diode Solutions sales department for the latest version of the datasheet(s).
- 2- In cases where extremely high reliability is required (such as use in nuclear power control, aerospace and aviation, traffic equipment, medical equipment, and safety equipment), safety should be ensured by using semiconductor devices that feature assured safety or by means of users' fail-safe precautions or other arrangement.
- 3- In no event shall SMC Diode Solutions be liable for any damages that may result from an accident or any other cause during operation of the user's units according to the datasheet(s). SMC Diode Solution assumes no responsibility for any intellectual property claims or any other problems that may result from applications of information, products or circuits described in the datasheets.
- 4- In no event shall SMC Diode Solutions be liable for any failure in a semiconductor device or any secondary damage resulting from use at a value exceeding the absolute maximum rating.
- 5- No license is granted by the datasheet(s) under any patents or other rights of any third party or SMC Diode Solutions.
- 6- The datasheet(s) may not be reproduced or duplicated, in any form, in whole or part, without the expressed written permission of SMC Diode Solutions.
- 7- The products (technologies) described in the datasheet(s) are not to be provided to any party whose purpose in their application will hinder maintenance of international peace and safety nor are they to be applied to that purpose by their direct purchasers or any third party. When exporting these products (technologies), the necessary procedures are to be taken in accordance with related laws and regulations..